## **SIEMENS**



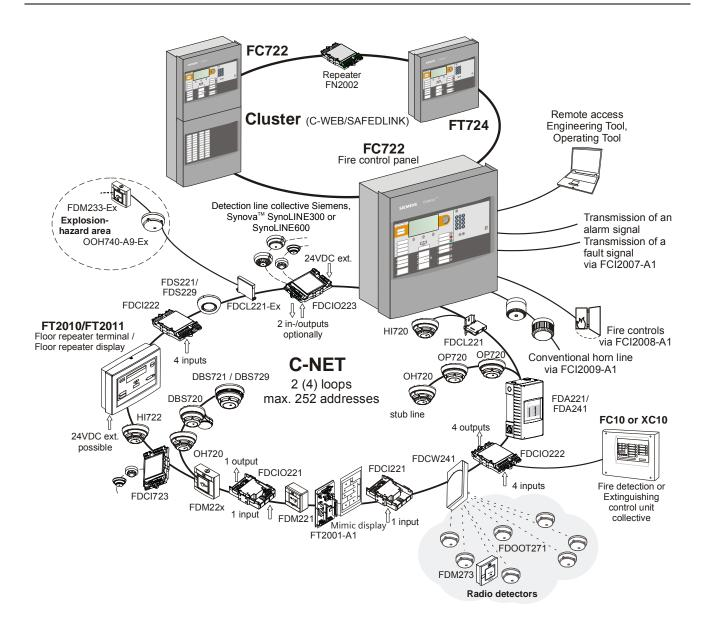
FC722 Cerberus™ PRO

## Fire control panel

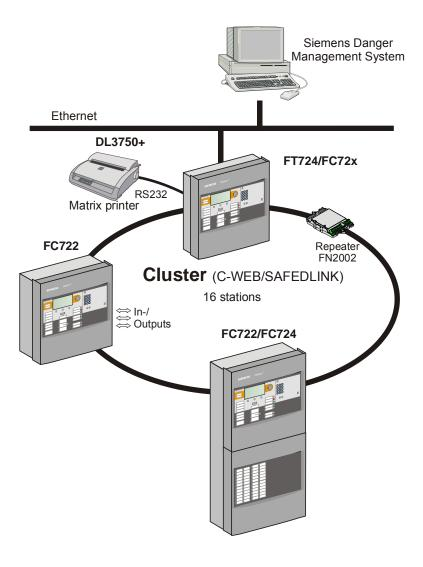
 $C \in$ 

FS720 series, IP6

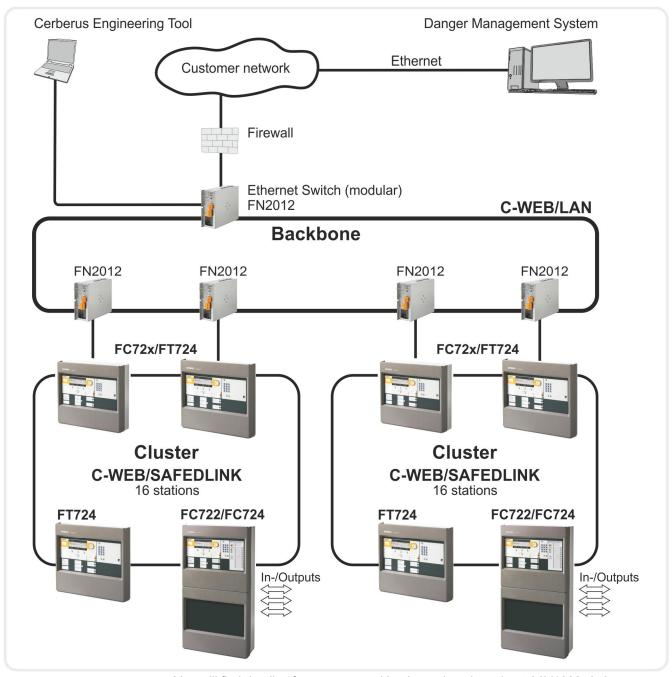
- Compact, pre-assembled, microprocessor-controlled fire control panel with integrated operating unit for up to 252 addresses
- Fire control panel can be used as a standalone version or can be networked
- Up to 64 stations, such as control panels and terminals, can be linked to form a network
- Integrated degraded mode function
- Redundant network node, degraded mode operation according to EN 54
- Fast Ethernet interface for a heterogeneous network
- Integrated user-friendly operating unit
- Can be extended by adding printer, key switches, LED indicators
- Slots for RS232 and RS485 serial interfaces
- Emergency power supply for emergency operating time of up to 72 hours
- Detection and automatic reading in (auto-configuration) of all C-NET devices, ready for operation immediately
- Processes signals from Cerberus PRO FD720 detector series
- Floor repeater displays, floor repeater operating units, and alarm devices on C-NET detector line
- Flexible configuration of complex applications and controls
- Configuration data can be uploaded/downloaded via remote access
- Firmware for all processor-controlled control panel components can be updated



Up to 32 control panels and terminals can be linked to form a cluster (C-WEB/SAFEDLINK network). If the cluster is connected to a danger management system via BACnet, up to 16 control panels and terminals can be networked.



An optical Ethernet network (C-WEB/LAN) allows up to 14 clusters with up to 16 stations to be operated on one network. A maximum of 64 stations is supported in total.



You will find details of system networking in product data sheet A6V10227649.

- The FC722 is a compact fire control panel with integrated operating unit for processing signals from FD720 devices.
- The control panel may be used as a standalone unit or networked.
- The control panel and the fire detection system are custom-configured using the Cerberus-Engineering-Tool software.
- All detector lines are monitored for ground faults.
- Customer texts can be adapted directly on the operating unit of the control panel or with the Cerberus-Engineering-Tool software.
- Up to 2000 events can be retrieved from the event memory based on various criteria.
- Automatic summer/winter time changeover
- Siemens danger management system can be connected

#### **Function elements**

#### Operating unit

The following elements are available on the operating unit:

- CPU module and electronics
- Ethernet connection
- Slots for RS232 and RS485 modules and network modules (SAFEDLINK)
- Space for 'Kaba' or 'Nordic' key switch
- Space for event printer (depending on version)
- Peripheral data bus connection for optional LED modules (for FC722 in Comfort housing)

#### Periphery board

The following elements are available on the periphery board:

- Connection terminals for C-NET lines, remote transmission (alarm, fault), horn output, configurable control inputs and outputs, monitored alarm and fault output, emergency supply, power supply
- Slot for loop extension (C-NET)

#### 70 W or 150 W power supply, emergency power supply

The power supply feeds the hardware and charges the batteries. In the event of a power cut, the batteries provide emergency current.

#### Housing

A pivoting mounting plate can be fitted for the following elements above the periphery board on the rear housing panel:

- 1x fire brigade periphery module (for Germany)
- 1x sounder module (as an alternative to mounting on U-rail TS3)

## Configuration

The FXS7212 Cerberus-Engineering-Tool allows the system to be customized.

## **Application ranges**

The FC722 is ideal for smaller applications, e.g., for use in workshops or hotels, or as a device in a network.

However, thanks to the flexible networking options, the FC722 can also be used for large-scale sites.

## Operation

Each control unit has an integrated operating unit. The control panel can also be operated via a separate FT724 fire terminal.

You will find details and more information in product data sheet A6V10207898.

## Housing (Standard)

#### **FC722-ZZ**

#### FC722-YZ

Featuring 24 indicator groups with one red/green + one yellow LED each




2 loops with power supply (70 W) Max. battery capacity 12 Ah



2 loops with power supply (70 W) Max. battery capacity 12 Ah

## Housing (Comfort)

#### **FC722-ZA**



Featuring 48 indicator groups with one red/green + one yellow LED each



2 loops with power supply (150 W) Max. battery capacity 26 Ah



2 loops with power supply (150 W) Max. battery capacity 26 Ah

# Extensions FH7203-Z3

#### FH7202-Z3

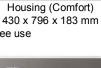
Housing (Standard) Housing 430 x 398 x 183 mm 430 x 796 Empty housing for free use



E.g., for extra batteries, Operating add-on, or

Event printer Space for batteries 2x FA2003-A1 (7 Ah) or

2x FA2004-A1 (12 Ah) or 2x FA2006-A1 (26 Ah)





E.g., for extra batteries, Operating add-on, or Event printer Space for batteries 2x FA2003-A1 (7 Ah) or 2x FA2004-A1 (12 Ah) or 2x FA2005-A1 (17 Ah) or 2x FA2006-A1 (26 Ah)

#### FTO2001-A1

Event printer



For installation in all control panels except FC722-YZ RS232 module must be ordered separately

## External printer

#### DL3750+

Matrix printer (external) RS232 interface



RS232 module must be ordered separately

### Operating accessories

48 display groups with one red/green + one yellow LED each



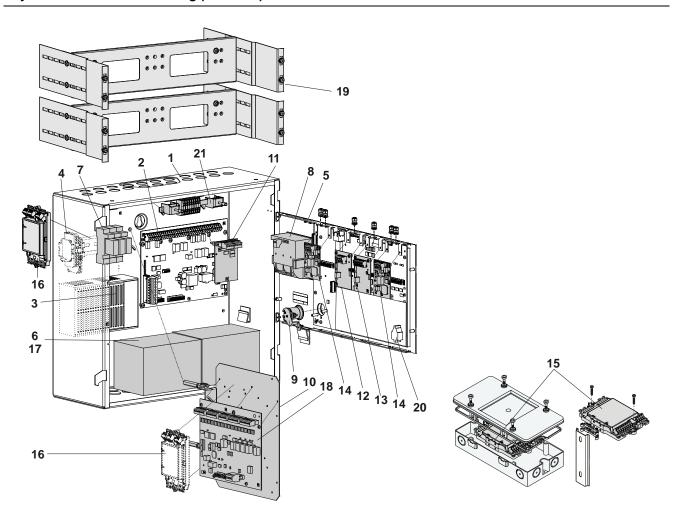
for retrofitting

## FCM7214-Y3

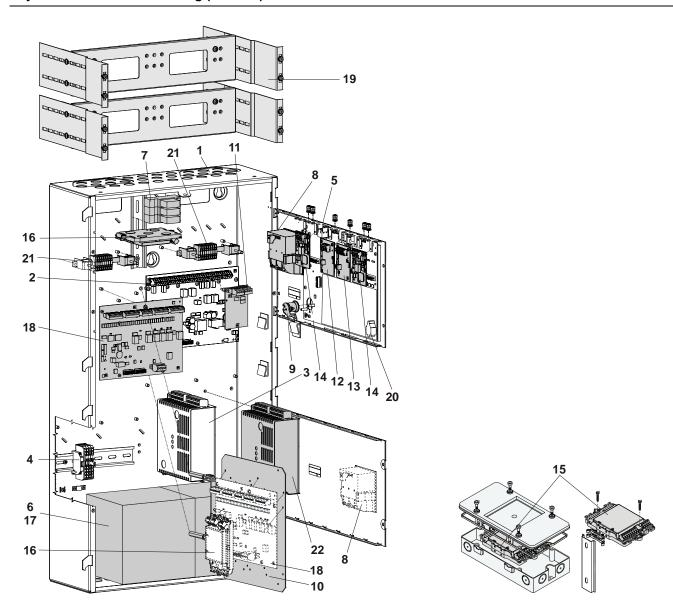
96 indicator groups with one red/green + one yellow LED each



for retrofitting



Basic equipment		Designation	Comment	
1	Housing (Standard)	FH7202-Z3	Items 1-5: Basic equipment	
2	Periphery board (2-loop)	FCI2002-A1	_	
3	Power supply (70 W)	FP2015-A1		
4	Mains terminals on TS35 DIN rail	-	Space for socket, relay modules	
5	Operating unit	FCM72xx-xx	Operating unit with CPU	
6	Space for batteries	-	2x 12 V/712 Ah	
Exte	nsions			
7	Relay module	Z3B171	Relay for fire controls	
8	Event printer	FTO2001-A1	For logging events	
9	Key switch (Kaba)	FTO2005-C1	For operating access authorization	
	Key switch (nordic)	FTO2006-B1		
10	Mounting plate	FHA2007-A1	E.g., for fire brigade periphery module	
11	Loop extension (C-NET)	FCI2003-A1	For extending the number of loops from 2 to 4, the number of addresses remains the same	
12	RS485 module (isolated)	FCA2002-A1	For peripheral devices with RS485 interface	
13	RS232 module (isolated)	FCA2001-A1	For devices with an RS232 interface	
14	Network module (SAFEDLINK)	FN2001-A1	For networking several stations	
15	Repeater (SAFEDLINK)	FN2002-A1	For extending the C-WEB system bus, max. 1x repeater (SAFEDLINK) between two stations (mounted directly on a plane surface, on a TS35 U-rail, or in housing FDCH221)	
16	Sounder module	FCA2005-A1	For splitting one conventional sounder into four	
17	Battery (12 V, 7 Ah, VDS)	FA2003-A1	For the emergency power supply	
	Battery (12 V, 12 Ah, VDS)	FA2004-A1		
18	Fire brigade periphery module	FCI2001-D1	For Germany (FBF, FSD, ÜE, FSE, ÖA, KL)	
19	19" mounting kit	FHA2016-A1	For installation in 19" third-party housing	
20	License key Sx	FCA20xx	For special functions	
21	Cable kit (communication)	FCA2014-A1	For flexible cable joints running to the modules on the operating unit	



Basic	equipment	Designation	Comment
1	Housing (Comfort)	FH7203-Z3	Items 1-5: Basic equipment
2	Periphery board (2-loop)	FCI2002-A1	<del>_</del>
3	Power supply (SV 24V-150 W)	V24230-Z6-A5	_
4	Mains terminals on TS35 DIN rail	_	Space for socket, relay modules, etc.
5	Operating unit	FCM72xx-xx	Operating unit with CPU
6	Space for batteries	-	2x 12 V/726 Ah
Extensions		Designation	Comment
7	Relay module	Z3B171	Relay for fire controls
8	Event printer	FTO2001-A1	For logging events
9	Key switch (Kaba)	FTO2005-C1	For operating access authorization
_	Key switch (nordic)	FTO2006-B1	
10	Mounting plate	FHA2007-A1	E.g., for fire brigade periphery module
11	Loop extension (FDnet/C-NET)	FCI2003-A1	For extending the number of loops from two to four, the number of addresses remains the same
12	RS485 module (isolated)	FCA2002-A1	For peripheral devices with RS485 interface
13	RS232 module (isolated)	FCA2001-A1	For devices with an RS232 interface
14	Network module (SAFEDLINK)	FN2001-A1	For networking several stations
15	Repeater (SAFEDLINK)	FN2002-A1	For extending the C-WEB system bus, max. 1x repeater (SAFEDLINK) between two stations (mounted directly on a plane surface, on a TS35 U-rail, or in housing FDCH221)
16	Sounder module	FCA2005-A1	For splitting one conventional sounder into four

Extensions	Designation	Comment
17 Battery (12 V, 12 Ah, VDS)	FA2004-A1	For the emergency power supply
Battery (12 V, 26 Ah, VDS)	FA2006-A1	
18 Fire brigade periphery module	FCI2001-D1	For Germany (FBF, FSD, ÜE, FSE, ÖA, KL)
19 19" mounting kit	FHA2016-A1	For installation in 19" third-party housing
20 License key Sx	FCA20xx	For special functions
21 Cable kit (communication)	FCA2014-A1	For flexible connections running to the modules on the operating
		unit
22 Power supply kit (150 W, B)	FP2005-A1	For extra power supply

## **Technical data**

	FC722 inside housing (Standard)	FC722 inside housing (Comfort)
Mains voltage	AC 97127 V/AC 196253 V	AC 115/230 V +10/-15 %
Power supply	70 W	150 W
Operating voltage	DC 20.528.6 V	DC 2128.4 V
Operating current	Max. 2.5 A	Max. 5 A
Battery capacity	2x 12 V, 712 Ah	2x 12 V, 26 Ah
Battery monitoring	Yes	Yes
Network monitoring	Yes	Yes
Connectable detector series	Cerberus PRO FD720 (C-NET)	Cerberus PRO FD720 (C-NET)
Number of lines	·	, i
<ul> <li>Loops (with loop extension) or</li> </ul>	2 (4)	2 (4)
- Stubs	4 (8)	4 (8)
Number of addresses	Max. 252	Max. 252
Integrated inputs/outputs		
- Relay output		
- RT alarm	1	1
<ul><li>RT fault</li></ul>	1	1
<ul> <li>Monitored outputs</li> </ul>		
– Alarm	1	1
- Fault	1	1
– Horn	1	1
<ul> <li>Freely programmable inputs/outputs</li> </ul>	8	8
Operating unit	Integrated	Integrated
Slots for RS232, RS485 serial ports	2	2
Slots for network modules	2	2
Slot for loop extension	1	1
Mounting space for cable kit (communication)	1	2
Sounder module	Max. 1	Max. 1
Ethernet port RJ45	1	1
Operating temperature	-8+42 °C	-8+42 °C
Storage temperature	-20+60 °C	-20+60 °C
Air humidity (no condensation permitted)	≤95 % rel.	≤95 % rel.
Dimensions (W x H x D)		
- Without cover cap	430 x 398 x 160 mm	430 x 796 x 160 mm
- With cover cap	430 x 398 x 183 mm	430 x 796 x 183 mm
Color		
- Housing	~RAL 7035, light gray	~RAL 7035, light gray
- Cover cap	~RAL 000 50 00	~RAL 000 50 00
Protection category (IEC 60529)	IP30	IP30
Approvals		
- VdS	G209076	G209076
- LPCB	126bn/06	126bn/06
- FM	3051081	3051081
- DNV GL (Marine)	-	See document A6V10339425



# FC722-HA / FC722-YZ / FC722-ZA / FC722-ZE / FC722-ZZ

Siemens Switzerland Ltd; Gubelstrasse 22 CH-6301 Zug Technical data: see doc. **A6V10210355** 

FC722 - Control and Indicating Equipment incl. FP2001 or FP2015 - 70W/24VDC or SV24V150W - 150W/24VDC Power Supply Equipment for use in fire detection and fire alarm systems installed in buildings.

305/2011/EU (CPR): EN 54-2 / EN 54-4 ; 2014/30/EU (EMC): EN 50130-4 / EN 61000-6-3 ; 2014/35/EU (LVD): EN 60950-1 ; 2011/65/EU (RoHS): EN 50581

The declared performance and conformity can be seen in the Declaration of Performance (DoP) and the EU Declaration of Conformity (DoC), which is obtainable via the Customer Support Center: Tel. +49 89 9221-8000 or http://siemens.com/bt/download

DoP No.: 0786-CPR-20767; DoC No.: CED-FC722



## SV24V150W

Siemens Switzerland Ltd, Gubelstrasse 22 CH-6301 Zug Sinteso technical data: see doc. **008837** 

Sinteso technical data: see doc. 008837 Cerberus™ PRO technical data: see doc. A6V10210368

SV24V150W - Power Supply Equipment 24VDC/150W for use in fire detection and fire alarm systems installed in buildings.

305/2011/EU (CPR): EN 54-4; 2014/30/EU (EMC): EN 50130-4 / EN 61000-6-3; 2014/35/EU (LVD): EN 60950-1; 2011/65/EU (RoHS): EN 50581

The declared performance and conformity can be seen in the Declaration of Performance (DoP) and the EU Declaration of Conformity (DoC), which is obtainable via the Customer Support center: Tel. +49 89 9221-8000 or http://siemens.com/bt/download

DoP No.: 0786-CPD-20775; DoC No.: CED-SV24V150W

## **Details for ordering**

	Туре	Art. no.	Designation	Weight
Control panels	FC722-ZZ	S54400-C29-A5	Fire control panel (2L)	10.660 kg
	FC722-YZ	S54400-C29-A4	Fire control panel (2L, 1LED)	10.500 kg
	FC722-ZA	S54400-C29-A2	Fire control panel (2L)	18.250 kg
	FC722-ZE	S54400-C29-A1	Fire control panel (2L, 2LED)	20.850 kg
Extensions	Z3B171	BPZ:4843830001	Relay module AC 250 V / 10 A (1 relay)	0.042 kg
	FTO2001-A1	A5Q00010126	Event printer	0.250 kg
	_	A5Q00017619	Spare printer reels (10 reels)	0.090 kg
	FTO2005-C1	A5Q00010113	Key switch (Kaba)	0.013 kg
	FTO2006-B1	A5Q00010129	Key switch (nordic)	0.050 kg
	FHA2007-A1	A5Q00010151	Mounting plate	0.800 kg
	FCI2003-A1	A5Q00010136	Loop extension (FDnet/C-NET)	0.064 kg
	FCA2002-A1	A5Q00009923	RS485 module (isolated)	0.067 kg
	FCA2001-A1	A5Q00005327	RS232 module (isolated)	0.068 kg
	FN2001-A1	A5Q00012851	Network module (SAFEDLINK)	0.077 kg
	FN2002-A1	S24236-B2502-A1	Repeater (SAFEDLINK)	0.154 kg
	FCA2005-A1	A5Q00014866	Sounder module	0.140 kg
	FCA2014-A1	A5Q00023027	Cable kit (communication)	0.224 kg
	FCI2001-D1	A5Q00013100	Fire brigade periphery module	0.482 kg
	FH7202-Z3	S54400-B70-A101	Housing (Standard)	7.500 kg
	FH7203-Z3	S54400-B71-A101	Housing (Comfort)	15.000 kg
	FCM7213-Y3	S54400-B149-A1	Operating add-on (2xLED indicator)	2.600 kg
	FCM7214-Y3	S54400-B150-A1	Operating add-on (4xLED indicator)	2.800 kg
	FHA2016-A1	A5Q00020179	19" mounting kit	3.000 kg
	FN2006-A1	S54400-A109-A1	Fiber network module (SM)	0.770 kg
A iliam . marriam arramli.	FN2007-A1	S54400-A110-A2	Fiber network module (MM)	0.770 kg
Auxiliary power supply	FP2015-A1	S54400-B121-A1	Power supply (70 W)	1.300 kg
	FP2004-A1	A5Q00020825	Power supply kit (150 W, A) for installation into empty housing	1.366 kg
	FP2005-A1	A5Q00018779	Power supply kit (150 W, B) for cascading	1.100 kg
Networks (backbone)	FN2012-A1	S54400-B152-A	Ethernet switch (modular)	0.560 kg
	FCA2031	S54400-A153-A1	Connection module (MoNet)	0.020 kg
			,	+ 0.050 kg
				for cable
	VN2002-A1	S54400-A43-A1	Ethernet module (MM)	0.030 kg
	VN2003-A1	S54400-A44-A1	Ethernet module (SM)	0.030 kg
	FHA2029-A1	S54400-B79-A1	Installation kit (switch, comf.)	1.240 kg
Batteries	FA2003-A1	A5Q00019353	Battery (12 V, 7 Ah, VDS)	2.450 kg
	FA2004-A1	A5Q00019354	Battery (12 V, 12 Ah, VDS)	3.930 kg
	FA2005-A1	A5Q00019677	Battery (12 V, 17 Ah, VDS)	5.640 kg
	FA2006-A1	A5Q00019356	Battery (12 V, 26 Ah, VDS)	7.572 kg
License keys	FCA2033-A1	S54400-P154-A1	License key (S1)	0.010 kg
	FCA2034-A1	S54400-P155-A1	License key (S2)	0.010 kg
	FCA2035-A1	S54400-P156-A1	License key (S3)	0.010 kg
External printer	DL3750+	A5Q00023962	Matrix printer (external)	7.300 kg
Spare part	_	A5Q00023963	Color ribbon for matrix printer DL3750+	0.078 kg

Siemens Switzerland Ltd Building Technologies Division International Headquarters Gubelstrasse 22 CH-6301 Zug Tel. +41 41 724 24 24 www.siemens.com/buildingtechnologies

© Siemens Switzerland Ltd, 2009 Technical specifications and availability subject to change without notice.