M4410E/K

SMALL LINEAR THERMOELECTRIC ACTUATORS

PRODUCT DATA





Application

The M4410E/K Small Linear Thermoelectric Actuators are used with Honeywell room-temperature controllers for time-coupled modulating regulation of heating and cooling systems. A microprocessor-based positioner guarantees accurate control. The actuators are designed for applications where space is limited.

The actuator (together with the M44-VA10 adapter included in the delivery) is suitable for use with the following valves (having a closing dimension of 11.5 ± 0.3 mm):

- the 2-way and 3-way V58xxA4, V58xxC4, and VSO series of small linear valves with 2.5-mm stroke;
- TRV's V300 and V2000;
- Therafix TRV V2464 and V2474 series with 2.5-3-mm stroke

NOTE: Opening and closing times depend upon ambient temperature.

Features

- . Small size allows installation in confined spaces
- Function display
- Reliable long-term operation
- No mounting tools required
- Noiseless operation
- Ready-to-wire connection cable
- · Visual valve position indicator furnished with actuator
- M30 x 1.5 connection (other connections available, upon request)
- Fits on specified Honeywell 2- and 3-way valves and Heimeier thermostatic radiator and zone valves and valve inserts for manifolds and compact radiators

Specifications

Voltage

M4410E1510 24 Vac, -10% ... +20%, 50/60 Hz

M4410K1515 24 Vdc, -20% ... +20%

Control voltage range 0...10 V (reverse polarity-protected)

Max. inrush current < 320 mA for max. 2 min.

Operating power 1 W

Resistance of control

voltage input 100 kOhm

Stroke 4.0 mm (minus 0.5 mm over-

elevation)

Actuation delay 30 sec/mm (typical)

Control direction NC

Actuation force100 N + 5%Fluid temperature $0 \dots +100 ^{\circ} C$ Storage temperature $-25 \dots +60 ^{\circ} C$ Ambient temperature $0 \dots +60 ^{\circ} C$ Degree of protectionIP 54

CE conformity as per EN 60730

Casing

Protection class

material Polyamide color white

type 3 x 0.22 mm² PVC

Connection type plug (cable as accessory)

Weight 92 g (without connection cable, but

with adapter)

Overvoltage strength 1 kV (as per EN 60730-1)

Dimensions

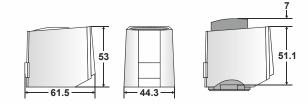


Fig. 1. Dimensions (in mm)

Installation Orientations



Fig. 2. Installation orientations (vertical, horizontal, "overhead")

The actuator is installed preferably in the vertical or the horizontal orientation.

NOTE: Connection cables must not touch the piping (heat transfer)!

Only a safety-isolating transformer in accordance with EN 60335 may be used. The rated capacity of the transformer must be based on the initial current of the actuators.

Rule of thumb: $P_{TRANSFORMER} = n \times 6 \text{ W}$ (where "n" = the number of drives)

Assembly

The valve adapter assortment guarantees a perfect match of the actuator to almost all valve bottoms and heating circuit distributors available on the market. The actuator is simply plugged on to the valve adapter previously installed manually.

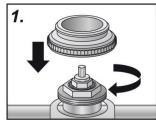


Fig. 3. Step 1: Manually screwing the adapter onto valve

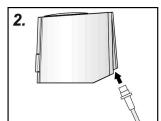


Fig. 4. Step 2: Connecting the cable

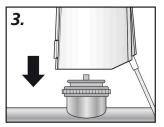


Fig. 5. Step 3: Manually positioning actuator

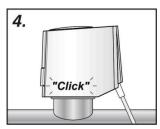


Fig. 6. Step 4: Pressing down actuator onto valve adapter

Wiring Diagram

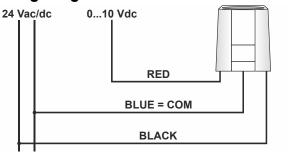
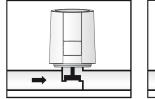


Fig. 7. Wiring diagram

NOTE: To protect against overloading, fusing appropriate to the given cable cross-section must be installed.

Function Display

The function display (all-round display) of the actuator shows at first glance whether the valve is open or closed; this can be also felt in the dark.



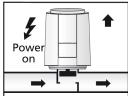


Fig. 8. Extrusion of the function display when valve opens

"First Open" Function

At delivery, the actuator is normally open; this is due to the "First Open" function. This enables heating operation during early construction phases even before completion of the electric wiring. When subsequently commissioning the sys-

tem, the "First Open" function is automatically unlocked by applying the operating voltage (for more than 6 minutes); the actuator then becomes fully operable.

Each time the operating voltage is applied, a calibration process optimally adjusts the actuator to the given valve. During this process, the actuator completely opens and closes the valve, while prominent points are simultaneously stored. The control signal is ignored during this process. After the calibration process, the actuator is ready for use and converts the applied control signal into a proportional stroke. The power-on procedure takes approx. 15 minutes.

Adaption Check

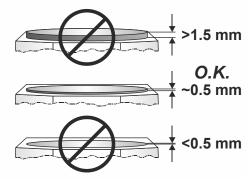


Fig. 9. Adaption check

After the calibration process (drive is stopped), and if no control signal is applied, you can check whether the correct valve adapter is mounted.

- In the case of standard Honeywell valves having a closing dimension of 11.5 mm, when using the M44-VA10 (incl. in the delivery), the actuator's stroke cap will protrude slightly (approx. 0.5 mm), and none of the white will be visible.
- In the case of non-standard or non-Honeywell valves having a smaller closing dimension, when using the M44-VA10, the actuator's stroke cap will protrude less, and not even the blue may be visible. In such cases, the M44-VA50 (accessory) can be used to increase the protrusion by max. 1 mm.

Auto-Calibration

The closing point (drive is closed) is checked twice daily in the active status ($U_{\rm ST} > 0.5 \text{ V}$). If there is a deviation, then the calibration process is repeated.

Hash (Disturbing Signals)

The actuator reacts only to a control signal > 0.5 V; this is in order to ignore interference voltage and hum voltage.

Ordering Information

order no.	description
M4410E1510	AC version: thermoelectric actuator, 24 Vac, NC, proportional 010 V, including M44-VA80 adapter
M4410K1515	DC version: thermoelectric actuator, 24 Vdc, NC, proportional 010 V, including M44-VA80 adapter
M44-MOD-1M/U	Connector cable, 1 meter in length, 3 x 0.22 mm ² , 1 pc.
M44-MOD-1M	Connector cable, 1 meter in length, 3 x 0.22 mm ² , bulk package with 10 pcs.
M44-MOD-3M	Connector cable, 3 meters in length, 3 x 0.22 mm ² , bulk package with 10 pcs.
M44-MOD-5M	Connector cable, 5 meters in length, 3 x 0.22 mm ² , bulk package with 10 pcs.
M44-VA50	Valve adapter VA50, M30 x 1.5, bulk package with 10 pcs.; for valves with a closing dimension of 10.5 mm
M44-VA10	Valve adapter VA10, M30 x 1.5, M30 x 1.5, bulk package with 10 pcs.; for valves with a closing dimension of 11.5 mm

Characteristic

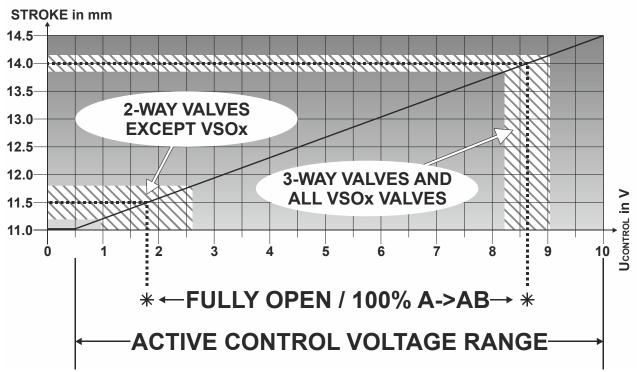


Fig. 10. Characteristic (stroke vs. voltage)

Honeywell

Manufactured for and on behalf of the Environmental and Combustion Controls Division of Honeywell Technologies Sarl, Rolle, Z.A. La Pièce 16, Switzerland by its Authorized Representative:

Automation and Control Solutions

Honeywell GmbH Böblinger Strasse 17 71101 Schönaich, Germany Phone +49 (0) 7031 637 01 Fax +49 (0) 7031 637 740 http://ecc.emea.honeywell.com